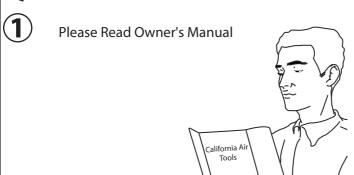
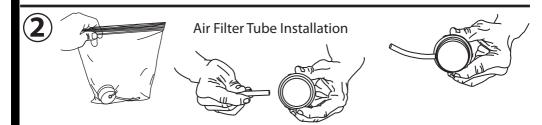
QUICK START GUIDE

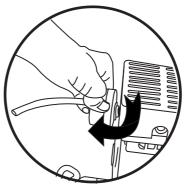


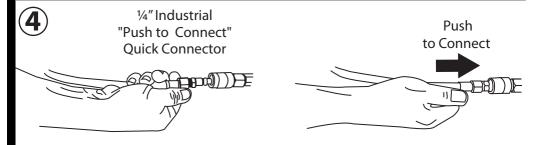




Screw Air Filter (s) into the port (s) located on the motor head.

Hand tighten only





Drain Valve Operation

