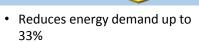
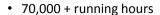


## 30hp Variable Speed Drive Rotary Screw Air System



Variable Speed drive gradually increases the motor speed therefore saving on running demand, peak demand's and wear and tear on the compressor, huge savings!





Premium Industrial motors carry a 5 year warranty on single phase & 10 year on three phase

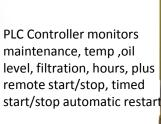
Schneider Internal Electrical circuit

Direct Drive: Lessens the load on pump and motor drive bearings with no belt maintenance making it worry free

- VMC inlet valve and load Solenoid
- Schneider y Delta magnetic contactors UL/CSA listed
- VMC inlet valve and load solenoid
- \*10 Year warranty on Rotary-5 year on the motor, cabinet and components



**Precision Engineered** Rotary Air End German Built- 10 Year warranty







	ERV030003D
Running HP	30
CFM 100PSI	132
MAX PSI	145
<b>Drive Type</b>	Direct Drive
Motor RPM	1750
Airend Model	Rotorcomp-EVO06
Start Type	Variable Speed Drive
Outlet size	1" NPT
<b>Motor Phase</b>	Three
Noise DBA	68
Dimensions	40" x 38" x 43"
Weight	1205
<b>Product Source</b>	USA, Germany, Italy

1000 Cass Drive Englewood, OH 45315 Toll Free: 866-294-4153

Fax: 937-540-1157

www.emaxcompressor.com



