Related Products: Motor Operated Auto Drain Series ADM200

Reliably discharges even highly viscous drainage

Highly resistant to dust and highly viscous drainage, the valve opens and closes reliably to discharge the drainage.

Large drain discharge capacity

With a large discharge port, a large amount of drainage can be discharged in a single operation.

Elimination of residual drainage from inside of the tank and pipes prevents the generation of foreign matter as a result of dried rust or drainage, which could adversely affect the equipment located on the outlet side.

Low power consumption: 4 W

A long pipe can also be connected to the discharge port.

It can be connected directly to a compressor.



Model/Specifications

Model	ADM200-□□-□
Fluid	Air
Max. operating pressure	1.0 MPa
Proof pressure	1.5 MPa
Ambient and fluid temperature	−5 to 60°C (No freezing)
Operating cycle*	1 cycle in a minute (Standard)
Operating time	2 sec./cycle (Standard)
Power source	100, 200 VAC51/60 Hz, Other
Power consumption	4 W
Port size	IN: Rc 3/8, 1/2
	OUT: Rc 3/8
Weight	550 g

* If the operating cycle is twice in a minute (op. time 2 sec. x 2) operating time is 4 sec. each minute.

APrecautions

Be sure to read before handling.
Refer to pages 14-21-3 to 4 for Safety
Instructions and Common Precautions on the products mentioned in
this catalog, and refer to pages 14-146 to 8 for Precautions on every series.

Mounting

∕ Warning

1. Install this product after discharging the drainage that has already accumulated in

the tank. Failure to observe this precaution could lead to malfunctions.

Install this product, so that its drain port faces down. Failure to observe this precaution could lead to malfunctions.

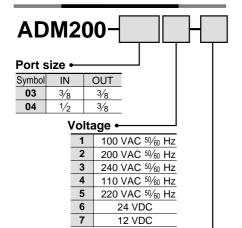
1. Provide a stop valve before ADM200 to facilitate maintenance and inspection.

Maintenance

⚠ Caution

 If the valve becomes clogged with debris, press the manual button to flush out the debris. Failure to observe this precaution could lead to malfunctions.

How to Order

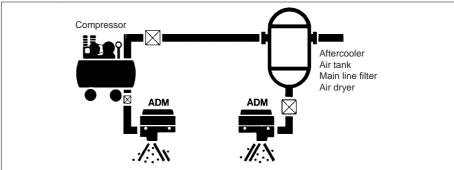


Operating time/

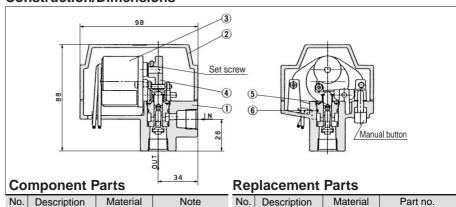
Applicable compressor Nil 2 sec/min (1 cycle/min) /3.7 to 37 kV

INII	2 sec/min (1 cycle/min) /3.7 to 37 kvv
	4 sec/min (2 cycle/min) /37 to 75 kW
6	6 sec/min (3 cycle/min) /75 to 110 kW
8	8 sec/min (4 cycle/min) /220 to 370 kW

Mounting Example



Construction/Dimensions



No.	Description	Material	Note
1	Body	ADC12	Chrome treated
2	Сар	ADC12	Chrome treated

	No.	Description	Material	Part no.
(3 Note)	Motor	_	812PG-voltage
-	4	Cam	SCS13	Operating time 201324 (Nil) 201325 (4) 201326 (6) 201327 (8)
_	<u>(5)</u>	Valve assembly	C3604B	20137-1A
	6	O-ring	NBR	S-16

Note) Motor port no. in the case of 100 VAC: 812PG-100VAC